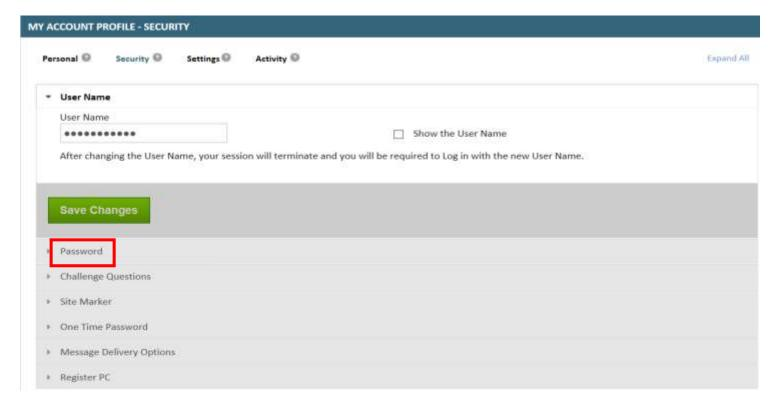
Changing your Online Banking Password

Log into your account on Online Banking, click Profile and then My Account Profile and then Security.

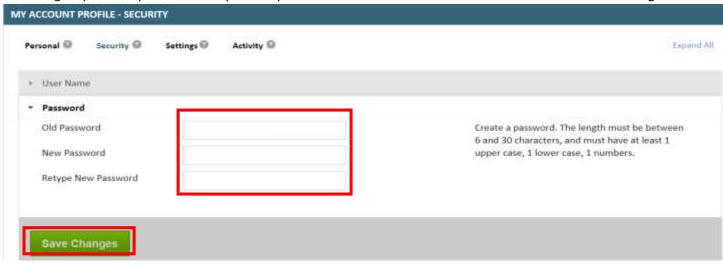


Then select Password.

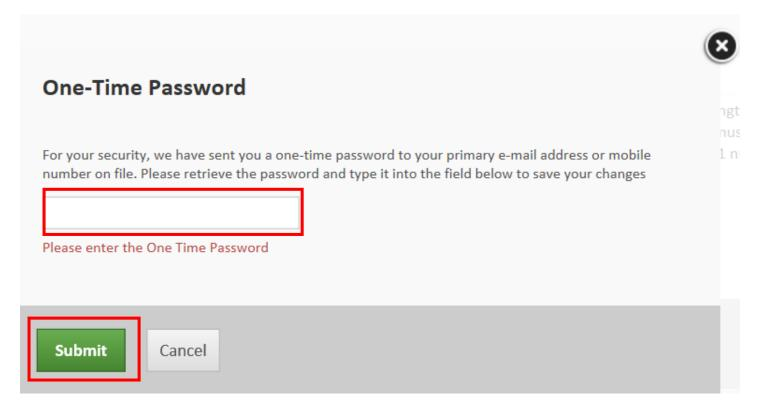


Changing your Online Banking Password

This will give you the option to enter your old password and a new Password. Once entered select save changes.



Online banking will then send a one-time password to your email or phone to confirm your identity. Enter OTP Here and click Submit.



Changing your Online Banking Password

You will then receive a success message and be required to log back in with the new password.

